ACI Racing Weekend, 28-29-30 Aprile 2017

C.I. Gran Turismo - Analisi Tempi Prove Libere 1

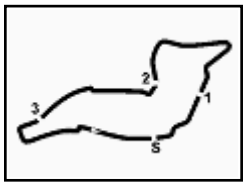

Enzo e Dino Ferrari 4.909 m

7 Ombra srl (1'44.155)

Giro	Seg. 1	Seg. 2	Seg. 3	Seg. 4	Seg. 5	T. Giro	km/h	Local Time
								10:13'46.800
1	21.174	21.746	40.636	33.723	20.788	2'18.067 P	130,5	10:16'04.867
2	7.254	16.738	36.512	30.707	18.483	1'49.694	245,3	10:17'54.561
3	7.497	19.900	34.933	30.179	18.507	1'51.016	221,2	10:19'45.577
4	**7.140**	15.140	**33.967**	29.581	18.722	1'44.550	263,2	10:21'30.127
5	7.152	16.403	37.807	34.883	4'38.223	6'14.468 P	249,3	10:27'44.595
6	1'22.303	17.253	35.443	30.207	18.609	3'03.815 P	167,2	10:30'48.410
7	7.175	**14.895**	34.021	29.922	**18.142**	**1'44.155**	262,6	10:32'32.565
8	7.146	14.945	36.136	32.648	4'01.368	5'32.243 P	**265,8**	10:38'04.808
9	20.592	22.952	39.648	30.735	18.900	2'12.827 P	167,5	10:40'17.635
10	7.242	15.113	37.589	37.707	9'23.262	11'00.913 P	260,0	10:51'18.548
11	18.867	18.246	37.102	31.925	19.620	2'05.760 P	176,5	10:53'24.308
12	7.224	15.142	34.278	**29.514**	18.734	1'44.892	262,6	10:55'09.200

8 Audi Sport Italia (1'44.856)

Giro	Seg. 1	Seg. 2	Seg. 3	Seg. 4	Seg. 5	T. Giro	km/h	Local Time
								10:10'22.275
1	21.904	19.062	38.016	32.727	19.207	2'10.916 P	142,2	10:12'33.191
2	7.353	16.824	37.595			1'50.560	220,8	10:14'23.751
3						1'45.637		10:16'09.388
4						1'46.218		10:17'55.606
5	7.013	16.323	33.867	**29.757**	18.473	1'45.433	247,0	10:19'41.039
6	7.031	15.144	**33.775**	32.084	**18.290**	1'46.324	263,9	10:21'27.363
7	**6.998**	16.509	34.342	30.825	18.947	1'47.621	262,6	10:23'14.984
8	7.107	**14.866**	40.963	30.139	19.009	1'52.084	**269,8**	10:25'07.068
9	7.086	17.101	39.356	32.902	3'00.090	4'36.535 P	264,5	10:29'43.603
10	18.343	16.208	35.480	31.593	18.656	2'00.280 P	184,6	10:31'43.883
11	7.056	15.249	34.586	30.505	2'55.752	4'23.148 P	265,8	10:36'07.031
12	18.005	20.089	40.864	35.449	19.353	2'13.760 P	176,2	10:38'20.791
13	7.171	16.633	35.533	30.969	20.266	1'50.572	246,4	10:40'11.363
14	7.127	15.476	35.144	32.821	9'13.184	10'43.752 P	263,9	10:50'55.115
15	19.765	17.704	37.904	33.886	19.309	2'08.568 P	153,0	10:53'03.683
16	7.173	15.722	34.965	30.829	19.035	1'47.724	261,9	10:54'51.407
17	7.121	15.229	34.088	29.821	18.597	**1'44.856**	264,5	10:56'36.263

12 Ombra srl (1'41.983)

Giro	Seg. 1	Seg. 2	Seg. 3	Seg. 4	Seg. 5	T. Giro	km/h	Local Time
								10:12'25.531
1	20.167	19.532	37.847	37.163	18.762	2'13.471 P	173,9	10:14'39.002
2	7.182	14.990	33.947	29.631	18.115	1'43.865	262,6	10:16'22.867
3	7.092	14.582	34.463	29.470	**18.026**	1'43.633	**267,1**	10:18'06.500
4	**7.069**	15.312	33.625	29.315	18.084	1'43.405	**267,1**	10:19'49.905
5	7.111	14.423	33.377	**28.848**	18.224	**1'41.983**	**267,1**	10:21'31.888
6	7.081	16.183	35.859	33.893	4'34.183	6'07.199 P	262,6	10:27'39.087
7	1'25.393	16.212	34.634	30.651	18.278	3'05.168 P	178,8	10:30'44.255
8	7.178	15.384	33.280	28.967	18.104	1'42.913	260,7	10:32'27.168
9	7.105	**14.410**	**33.157**	37.966	2'40.280	4'12.918 P	266,5	10:36'40.086
10	17.105	18.447	37.161	31.515	19.203	2'03.431 P	184,9	10:38'43.517
11	7.194	15.179	34.559	29.832	18.332	1'45.096	262,6	10:40'28.613
12	7.161	14.869	36.272	35.002	9'01.651	10'34.955 P	263,9	10:51'03.568
13	17.170	17.566	36.450	31.681	19.229	2'02.096 P	169,3	10:53'05.664
14	7.193	15.061	34.096	29.648	18.364	1'44.362	262,6	10:54'50.026
15	7.167	14.717	33.534	29.077	18.138	1'42.633	264,5	10:56'32.659

15 BMW Team Italia (1'42.802)

Giro	Seg. 1	Seg. 2	Seg. 3	Seg. 4	Seg. 5	T. Giro	km/h	Local Time
								10:12'21.122
1	17.744	19.873	38.562	32.199	18.444	2'06.822 P	167,5	10:14'27.944
2	7.216	15.201	34.299	**29.161**	**18.242**	1'44.119	261,3	10:16'12.063
3	7.147	15.826	33.480	29.999	18.464	1'44.916	263,9	10:17'56.979
4	**7.103**	16.284	33.507	29.600	18.327	1'44.821	**265,1**	10:19'41.800
5	7.122	14.719	33.969	30.389	18.622	1'44.821	**265,1**	10:21'26.621
6	7.229	17.252	35.482	30.779	4'51.511	6'22.253 P	249,8	10:27'48.874
7	1'18.359	16.517	34.462	29.648	18.332	2'57.318 P	168,8	10:30'46.192
8	7.229	14.630	**33.440**	29.191	18.312	**1'42.802**	260,0	10:32'28.994
9	7.175	**14.577**	33.612	36.320	3'10.502	4'42.186 P	262,6	10:37'11.180
10	17.052	16.441	34.686	30.438	18.607	1'57.224 P	178,5	10:39'08.404

16 Petri Corse Motorsport (1'44.395)

Giro	Seg. 1	Seg. 2	Seg. 3	Seg. 4	Seg. 5	T. Giro	km/h	Local Time
								10:15'22.422
1	19.485	20.323	40.489	34.120	20.250	2'14.667 P	159,3	10:17'37.089
2	7.115	16.394	36.200	31.674	18.950	1'50.333	253,3	10:19'27.422
3	7.024	15.654	35.554	30.795	18.477	1'47.504	269,1	10:21'14.926
4	7.043	15.257	34.197	30.136	4'49.644	6'16.277 P	268,4	10:27'31.203
5	1'32.779	15.923	34.087	29.744	5'45.846	8'38.379 P	180,6	10:36'09.582
6	17.299	17.211	34.488	29.744	18.512	1'57.254 P	185,2	10:38'06.836
7	**7.020**	15.796	33.610	**29.615**	**18.354**	**1'44.395**	**269,8**	10:39'51.231
8	7.026	**14.967**	**33.536**	30.114	9'50.130	11'15.773 P	**269,8**	10:51'07.004
9	20.273	17.705	36.169	31.269	22.427	2'07.843 P	175,3	10:53'14.847
10	7.137	15.273	34.027	30.471	18.994	1'45.902	264,5	10:55'00.749
11	7.062	15.891	35.241	30.188	18.463	1'46.845	265,8	10:56'47.594

22 Krypton Motorsport (1'44.474)

Giro	Seg. 1	Seg. 2	Seg. 3	Seg. 4	Seg. 5	T. Giro	km/h	Local Time
								10:11'21.585
1	23.323	21.636	37.393	31.485	18.915	2'12.752 P	122,0	10:13'34.337
2	7.201	17.028	35.844	30.684	19.506	1'50.263	258,8	10:15'24.600
3	7.143	15.318	**33.869**	31.777	18.670	1'46.777	264,5	10:17'11.377
4	**7.117**	15.438	34.183	29.808	**18.346**	1'44.892	**265,8**	10:18'56.269
5	7.227	16.859	34.414	31.151	3'30.460	5'00.111 P	225,8	10:23'56.380
6	17.128	16.698	34.306	33.221	2'18.205	3'59.558 P	186,8	10:27'55.938
7	1'15.839	16.804	34.274	32.266	18.721	2'57.904 P	187,2	10:30'53.842
8	7.153	**14.982**	34.104	**29.731**	18.504	**1'44.474**	263,2	10:32'38.316
9	7.121	15.110	34.857	32.988	3'34.416	5'04.492 P	263,9	10:37'42.808
10	18.273	18.786	38.805	32.014	19.077	2'06.955 P	140,7	10:39'49.763
11	7.185	16.493	35.998	31.126	9'55.930	11'26.732 P	252,8	10:51'16.495
12	18.468	17.558	36.160	33.347	19.475	2'05.008 P	184,6	10:53'21.503
13	7.223	15.991	34.869	30.348	18.636	1'47.067	250,4	10:55'08.570

27 Scuderia Baldini 27 (1'42.477)

Giro	Seg. 1	Seg. 2	Seg. 3	Seg. 4	Seg. 5	T. Giro	km/h	Local Time
								10:12'13.456
1	18.773	19.887	37.882	31.841	18.927	2'07.310 P	172,3	10:14'20.766
2	7.265	15.701	34.665	30.389	18.822	1'46.842	255,7	10:16'07.608
3	7.216	15.417	35.514	30.822	18.477	1'47.446	258,2	10:17'55.054
4	7.190	15.570	34.028	29.648	19.058	1'45.494	239,3	10:19'40.548
5	7.198	14.859	33.895	30.359	18.555	1'44.866	260,0	10:21'25.414
6	7.114	15.892	34.708	30.984	18.970	1'47.668	263,9	10:23'13.082
7	7.124	14.892	33.629	29.125	18.932	1'43.702	263,2	10:24'56.784
8	7.487	17.813	37.910	34.102	3'05.794	4'43.106 P	224,0	10:29'39.890
9	18.237	18.202	35.195	32.561	18.662	2'02.857 P	180,6	10:31'42.747
10	7.144	16.166	34.134	29.928	2'52.998	4'20.370 P	263,9	10:36'03.117
11	17.188	17.257	34.294	30.461	18.399	1'57.599 P	188,5	10:38'00.716
12	**7.097**	14.928	33.749	30.681	18.116	1'44.571	**265,8**	10:39'45.287
13	7.123	14.726	33.357	32.016	2'39.999	4'07.221 P	264,5	10:43'52.508
14	7'14.814	17.770	34.291	29.833	18.387	8'55.095 P	182,7	10:52'47.603
15	7.234	14.847	**33.271**	29.133	**18.022**	1'42.507	260,0	10:54'30.110
16	7.167	**14.712**	33.518	**29.028**	18.052	**1'42.477**	263,2	10:56'12.587

31 AF Corse (1'49.132)

Giro	Seg. 1	Seg. 2	Seg. 3	Seg. 4	Seg. 5	T. Giro	km/h	Local Time
								10:11'44.338
1	19.540	19.127	40.269	33.565	19.804	2'12.305 P	172,3	10:13'56.643
2	7.750	19.369	38.083	32.826	19.586	1'57.614	176,5	10:15'54.257
3	7.213	16.319	36.669	31.775	18.927	1'50.903	264,5	10:17'45.160
4	7.162	16.103	35.828	30.729	19.566	1'49.388	262,6	10:19'34.548
5	7.234	15.631	35.990	31.148	19.280	1'49.283	260,7	10:21'23.831
6	7.172	16.086	35.338	31.235	21.312	1'51.143	262,6	10:23'14.974
7	7.971	17.075	36.152	31.327	4'50.247	6'22.772 P	200,7	10:29'37.746
8	19.747	19.016	36.659	32.017	19.717	2'07.156 P	174,2	10:31'44.902
9	**7.149**	15.893	35.576	32.099	2'38.192	4'08.909 P	263,9	10:35'53.811
10	18.747	18.603	36.474	30.915	18.941	2'03.680 P	181,5	10:37'57.491
11	7.178	16.040	35.365	31.773	**18.776**	**1'49.132**	263,9	10:39'46.623
12	7.168	**15.459**	**35.079**	**30.420**	10'08.987	11'37.113 P	**267,8**	10:51'23.736
13	17.731	17.609	36.171	31.807	19.352	2'02.670 P	179,1	10:53'26.406
14	7.272	17.422	36.756	30.551	18.853	1'50.854	243,1	10:55'17.260

46 Black Bull Swiss Racing (1'42.404)

Giro	Seg. 1	Seg. 2	Seg. 3	Seg. 4	Seg. 5	T. Giro	km/h	Local Time
								10:10'59.692
1	18.320	19.068	39.501	33.417	20.024	2'10.330 P	163,9	10:13'10.022
2	7.278	17.006	36.675	30.920	18.635	1'50.514	228,7	10:15'00.536
3	7.107	15.325	34.239	30.150	18.569	1'45.390	265,8	10:16'45.926
4	7.098	15.189	33.867	29.339	18.155	1'43.648	264,5	10:18'29.574
5	**7.065**	14.980	33.784	29.388	18.226	1'43.443	265,1	10:20'13.017
6	7.090	14.976	34.171	30.191	18.457	1'44.885	**266,5**	10:21'57.902
7	7.079	14.907	33.590	29.177	18.170	1'42.923	264,5	10:23'40.825
8	7.067	14.839	35.453	31.395	4'18.761	5'47.515 P	**266,5**	10:29'28.340

28/04/2017 **P = Box In/Out - C = Tempo Invalidato**

ACI Racing Weekend, 28-29-30 Aprile 2017

C.I. Gran Turismo - Analisi Tempi Prove Libere 1

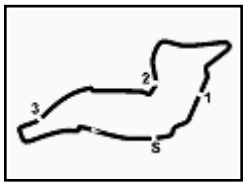

Enzo e Dino Ferrari 4.909 m

9	22.351	16.849	34.052	29.709	19.687	2'02.648 P	154,5	10:31'30.988
10	7.119	14.890	33.878	29.935	4'04.429	5'30.251 P	261,9	10:37'01.239
11	16.703	16.369	34.281	29.979	18.438	1'55.770 P	186,2	10:38'57.009
12	7.176	14.755	34.057	28.828	18.214	1'43.030	261,3	10:40'40.039
13	7.167	**14.657**	33.538	33.458	10'10.836	11'39.656 P	260,0	10:52'19.695
14	16.544	16.228	34.869	29.520	**18.140**	1'55.301 P	185,2	10:54'14.996
15	7.188	14.850	**33.412**	**28.771**	18.183	**1'42.404**	260,7	10:55'57.400

62 Antonelli Motorsport (1'43.171)

Giro	Seg. 1	Seg. 2	Seg. 3	Seg. 4	Seg. 5	T. Giro	km/h	Local Time
								10:12'55.940
1	17.674	21.382	38.341	32.572	19.058	2'09.027 P	167,5	10:15'04.967
2	7.137	16.208	34.920	29.516	18.955	1'46.736	257,6	10:16'51.703
3	7.072	15.801	34.162	29.387	18.663	1'45.085	268,4	10:18'36.788
4	7.050	15.016	33.724	29.688	20.029	1'45.507	**269,8**	10:20'22.295
5	**7.033**	15.014	33.893	29.311	18.336	1'43.587	269,1	10:22'05.882
6	7.042	14.857	34.060	29.389	18.286	1'43.634	267,8	10:23'49.516
7	7.049	**14.790**	33.881	30.000	4'51.502	6'17.222 P	269,1	10:30'06.738
8	16.941	17.259	35.343	29.798	18.278	1'57.619 P	185,6	10:32'04.357
9	7.085	14.950	**33.648**	42.583	2'13.980	3'52.246 P	268,4	10:35'56.603
10	17.972	16.828	35.201	**29.051**	18.418	1'57.470 P	179,7	10:37'54.073
11	7.078	14.930	33.720	29.297	**18.146**	**1'43.171**	267,8	10:39'37.244
12	7.064	15.049	33.943	29.707	10'24.494	11'50.257 P	269,1	10:51'27.501
13	16.986	18.262	37.349	31.026	19.028	2'02.651 P	168,5	10:53'30.152
14	7.088	15.889	35.747	30.099	18.524	1'47.347	267,8	10:55'17.499

63 Antonelli Motorsport (1'42.369)

Giro	Seg. 1	Seg. 2	Seg. 3	Seg. 4	Seg. 5	T. Giro	km/h	Local Time
								10:13'10.056
1	19.465	22.689	43.883	35.977	20.170	2'22.184 P	150,7	10:15'32.240
2	8.550	17.524	39.791	30.625	18.444	1'54.934	201,1	10:17'27.174
3	**7.039**	16.245	35.076	29.976	2'20.116	3'48.452 P	259,4	10:21'15.626
4	20.127	27.760	56.554	38.965	18.434	2'41.840 P	139,9	10:23'57.466
5	7.068	14.978	34.081	30.035	4'57.036	6'23.198 P	267,8	10:30'20.664
6	18.408	18.312	35.925	33.227	18.075	2'03.947 P	169,0	10:32'24.611
7	7.074	14.861	34.680	38.067	59.757	2'34.439 P	267,1	10:34'59.050
8	34.438	20.664	40.731	31.875	18.196	2'25.904 P	143,5	10:37'24.954
9	7.100	14.743	**33.328**	29.164	**18.034**	**1'42.369**	265,8	10:39'07.323
10	7.056	15.816	33.870	**29.070**	18.272	1'44.084	**269,8**	10:40'51.407
11	7.081	**14.631**	34.407	33.849	9'16.018	10'45.986 P	267,1	10:51'37.393
12	16.724	17.343	35.441	30.286	18.587	1'58.381 P	185,9	10:53'35.774
13	7.142	15.228	35.400	30.107	19.057	1'46.934	265,1	10:55'22.708

70 Easy Race (1'43.499)

Giro	Seg. 1	Seg. 2	Seg. 3	Seg. 4	Seg. 5	T. Giro	km/h	Local Time
								10:11'46.724
1	22.274	23.307	43.459	36.659	1'46.501	3'52.200 P	138,0	10:15'38.924
2	15.845	19.040	38.046	31.216	19.567	2'03.714 P	174,2	10:17'42.638
3	7.255	16.069	34.781	30.442	18.837	1'47.384	245,9	10:19'30.022
4	7.945	18.336	39.622	31.666	18.735	1'56.304	203,0	10:21'26.326
5	**7.106**	16.173	34.579	30.383	19.256	1'47.497	258,2	10:23'13.823
6	7.148	14.936	**33.504**	29.776	**18.135**	**1'43.499**	**273,2**	10:24'57.322
7	7.178	17.996	38.336	34.011	4'41.397	6'18.918 P	243,1	10:31'16.240
8	17.025	16.935	34.550	30.729	3'57.778	5'37.017 P	186,2	10:36'53.257
9	16.826	16.061	34.473	29.625	18.555	1'55.540 P	185,6	10:38'48.797
10	7.240	15.066	33.780	**29.341**	18.270	1'43.697	262,6	10:40'32.494
11	7.240	**14.809**	35.750	37.990	9'20.797	10'56.586 P	256,4	10:51'29.080
12	16.972	16.531	35.681	30.539	19.077	1'58.800 P	188,5	10:53'27.880
13	7.170	16.280	35.491	29.666	18.263	1'46.870	259,4	10:55'14.750

76 Colajanni Mario Albert (1'47.945)

Giro	Seg. 1	Seg. 2	Seg. 3	Seg. 4	Seg. 5	T. Giro	km/h	Local Time
	0:10'16.616	22.608	39.270	34.184	20.405		125,4	10:12'13.083
1	7.169	17.134	38.797	33.193	19.039	1'55.332	241,5	10:14'08.415
2	6.979	16.911	37.794	32.291	19.131	1'53.106	258,2	10:16'01.521
3	6.951	16.182	35.517	31.324	18.633	1'48.607	263,9	10:17'50.128
4	6.922	**15.797**	36.281	31.880	1'54.069	3'24.949 P	262,6	10:21'15.077
5	19.254	19.177	36.965	31.971	18.685	2'06.052 P	157,5	10:23'21.129
6	6.972	16.247	**35.510**	**30.864**	**18.352**	**1'47.945**	255,1	10:25'09.074
7	8.943	18.761	39.438	33.623	3'02.098	4'42.863 P	163,9	10:29'51.937
8	25.993	21.522	40.787	34.506	20.104	2'22.912 P	128,3	10:32'14.849
9	7.196	17.296	39.628	36.203	1'45.722	3'26.045 P	217,2	10:35'40.894
10	20.921	19.403	38.071	31.934	19.083	2'09.412 P	148,0	10:37'50.306
11	7.047	16.999	36.910	31.233	18.731	1'50.920	248,1	10:39'41.226
12	**6.901**	16.207	35.830	31.941	9'48.741	11'19.620 P	**267,1**	10:51'00.846
13	19.724	19.792	39.183	31.744	19.123	2'09.566 P	153,0	10:53'10.412
14	7.022	16.711	36.011	31.363	18.842	1'49.949	248,7	10:55'00.361

79 Easy Race (1'47.199)

Giro	Seg. 1	Seg. 2	Seg. 3	Seg. 4	Seg. 5	T. Giro	km/h	Local Time
								10:13'14.854
1	19.439	21.980	44.127	35.873	2'32.302	4'33.721 P	157,5	10:17'48.575
2	17.772	20.338	37.860	32.539	20.041	2'08.550 P	165,9	10:19'57.125
3	7.098	16.064	35.659	30.647	19.065	1'48.533	265,1	10:21'45.658
4	7.066	15.709	35.090	30.467	18.867	**1'47.199**	267,8	10:23'32.857
5	**7.028**	15.300	35.056	**30.332**	6'17.860	7'45.576 P	**269,1**	10:31'18.433
6	16.579	16.693	36.461	30.947	3'19.555	5'00.235 P	187,2	10:36'18.668
7	16.964	16.650	35.090	30.396	**18.525**	1'57.625 P	186,2	10:38'16.293
8	7.101	16.026	**34.522**	30.553	19.092	1'47.294	265,8	10:40'03.587
9	7.081	**15.193**	34.572	35.110	10'14.930	11'46.886 P	267,8	10:51'50.473
10	21.420	19.985	38.064	31.504	19.565	2'10.538 P	153,9	10:54'01.011
11	7.411	16.655	35.880	30.534	19.344	1'49.824	235,7	10:55'50.835

88 Ebimotors srl (1'45.436)

Giro	Seg. 1	Seg. 2	Seg. 3	Seg. 4	Seg. 5	T. Giro	km/h	Local Time
								10:10'19.338
1	24.318	22.954	45.997	37.145	21.907	2'32.321 P	126,5	10:12'51.659
2	8.486	19.904	39.085	32.376	18.950	1'58.801	206,8	10:14'50.460
3	7.141	15.459	34.576	30.081	18.328	1'45.585	265,8	10:16'36.045
4	7.098	15.242	34.961	**29.815**	**18.320**	**1'45.436**	**267,8**	10:18'21.481
5	**7.011**	16.779	35.042	30.035	18.581	1'47.448	263,2	10:20'08.929
6	7.060	**15.181**	**34.459**	34.367	6'41.997	8'13.064 P	**267,8**	10:28'21.993
7	53.750	17.392	35.905	31.273	19.126	2'37.446 P	174,8	10:30'59.439

101 Vincenzo Sospiri Racing Srl (1'45.578)

Giro	Seg. 1	Seg. 2	Seg. 3	Seg. 4	Seg. 5	T. Giro	km/h	Local Time
	0:10'19.897	24.854	48.564	36.471	21.044		127,9	10:12'30.830
1	7.306	18.556	40.254	34.439	19.513	2'00.068	215,5	10:14'30.898
2	7.059	16.684	36.695	31.056	18.815	1'50.309	260,0	10:16'21.207
3	7.039	15.835	36.573	32.243	**18.440**	1'50.130	266,5	10:18'11.337
4	**6.970**	15.484	34.798	31.243	19.734	1'48.229	269,1	10:19'59.566
5	7.415	15.443	**34.441**	30.981	18.753	1'47.033	252,8	10:21'46.599
6	6.988	15.303	35.041	31.717	18.492	1'47.541	263,2	10:23'34.140
7	6.998	**15.259**	34.567	30.221	4'22.175	5'49.220 P	**272,5**	10:29'23.360
8	17.241	18.649	36.699	31.564	19.150	2'03.303 P	185,6	10:31'26.663
9	7.047	16.038	35.838	32.111	4'58.536	6'29.570 P	266,5	10:37'56.233
10	24.139	20.417	40.563	33.213	19.352	2'17.684 P	168,8	10:40'13.917
11	7.078	16.300	37.916	37.888	1'23.419	3'02.601 P	267,8	10:43'16.518
12	7'49.918	19.539	37.028	31.166	19.048	9'36.699 P		10:52'53.217
13	7.123	15.741	35.133	30.228	18.580	1'46.805		10:54'40.022
14	7.075	15.530	34.614	**29.824**	18.535	**1'45.578**		10:56'25.600

102 Antonelli Motorsport (1'45.164)

Giro	Seg. 1	Seg. 2	Seg. 3	Seg. 4	Seg. 5	T. Giro	km/h	Local Time
								10:13'01.979
1	21.045	21.337	40.074	31.762	19.571	2'13.789 P	121,1	10:15'15.768
2	7.103	16.265	36.980	31.006	19.226	1'50.580	265,8	10:17'06.348
3	7.052	16.416	35.757	30.730	20.929	1'50.884	265,8	10:18'57.232
4	7.526	16.897	35.141	30.519	19.342	1'49.425	247,6	10:20'46.657
5	7.072	15.449	34.904	30.153	18.790	1'46.368	267,8	10:22'33.025
6	7.021	15.186	34.573	**29.703**	**18.681**	**1'45.164**	**269,8**	10:24'18.189
7	**7.013**	**15.119**	34.997	35.363	3'22.987	4'55.479 P	269,1	10:29'13.668
8	18.757	17.342	35.570	30.278	18.910	2'00.857 P	179,4	10:31'14.525
9	7.032	15.396	34.662	29.914	18.768	1'45.772	269,1	10:33'00.297
10	8.783	19.518	35.256	34.330	48.969	2'26.856 P	161,2	10:35'27.153
11	18.106	17.422	35.228	31.868	18.987	2'01.611 P	161,2	10:37'28.764
12	7.018	15.280	37.972	31.429	18.886	1'50.585	**269,8**	10:39'19.349
13	7.038	15.427	**34.433**	30.082	10'22.616	11'49.596 P	269,1	10:51'08.945
14	19.020	17.435	36.502	36.593	20.910	2'10.460 P	184,9	10:53'19.405
15	7.086	15.244	34.437	29.786	20.074	1'46.627	267,8	10:55'06.032

103 Antonelli Motorsport (1'47.477)

Giro	Seg. 1	Seg. 2	Seg. 3	Seg. 4	Seg. 5	T. Giro	km/h	Local Time
								10:13'32.325
1	27.853	22.454	43.849	34.710	22.258	2'31.124 P	155,2	10:16'03.449
2	7.620	17.224	39.342	32.870	19.228	1'56.284	229,2	10:17'59.733
3	7.331	16.875	35.801	30.944	19.042	1'49.993	230,7	10:19'49.726
4	8.043	16.093	34.767	30.407	18.886	1'48.196	237,2	10:21'37.922
5	7.062	15.753	34.792	31.368	19.034	1'48.009	269,8	10:23'25.931
6	**7.038**	15.706	35.239	30.362	4'32.583	6'00.928 P	**270,5**	10:29'26.859
7	23.458	19.097	35.438	32.540	19.100	2'09.633 P	153,9	10:31'36.492
8	7.059	15.582	35.241	31.853	2'37.256	4'06.991 P	269,8	10:35'43.483

28/04/2017 **P = Box In/Out - C = Tempo Invalidato**

magigas extremecompetition.it · MAGNETI MARELLI · AUTO SPRINT · PIRELLI

ACI Racing Weekend, 28-29-30 Aprile 2017

C.I. Gran Turismo - Analisi Tempi Prove Libere 1

Enzo e Dino Ferrari 4.909 m

9	19.905	17.697	35.557	**30.321**	19.802	2'03.282 P	172,0	10:37'46.765
10	7.078	15.725	35.228	30.770	**18.676**	**1'47.477**	267,8	10:39'34.242
11	7.048	**15.484**	**34.587**	30.836	10'19.474	11'47.429 P	269,8	10:51'21.671
12	18.079	18.758	39.136	34.890	19.299	2'10.162 P	181,5	10:53'31.833
13	7.040	16.542	37.838	35.254	19.228	1'55.902	257,6	10:55'27.735

104 Antonelli Motorsport (1'45.293)

Giro	Seg. 1	Seg. 2	Seg. 3	Seg. 4	Seg. 5	T. Giro	km/h	Local Time
								10:13'18.971
1	19.341	22.035	41.562	37.523	20.358	2'20.819 P	136,4	10:15'39.790
2	7.998	16.675	36.193	34.165	5'48.666	7'23.697 P	232,6	10:23'03.487
3	19.254	18.142	36.139	32.018	18.915	2'04.468 P	103,3	10:25'07.955
4	8.706	17.922	40.243	33.331	1'03.619	2'43.821 P	189,8	10:27'51.776
5	1'17.436	16.936	35.087	33.518	20.065	3'03.042 P	173,1	10:30'54.818
6	7.041	15.650	34.849	30.166	18.567	1'46.273	266,5	10:32'41.091
7	**6.996**	15.816	38.649	32.547	52.982	2'26.990 P	**268,4**	10:35'08.081
8	26.742	21.010	39.883	34.341	19.738	2'21.714 P	159,8	10:37'29.795
9	7.055	15.480	34.643	29.953	18.504	1'45.635	267,8	10:39'15.430
10	7.089	15.520	34.671	30.751	10'26.579	11'54.610 P	265,8	10:51'10.040
11	18.460	17.546	37.312	32.460	21.848	2'07.626 P	186,2	10:53'17.666
12	7.140	15.451	**34.389**	**29.839**	**18.474**	**1'45.293**	262,6	10:55'02.959

106 Vincenzo Sospiri Racing Srl (1'49.812)

Giro	Seg. 1	Seg. 2	Seg. 3	Seg. 4	Seg. 5	T. Giro	km/h	Local Time
	0:10'30.125	33.597	59.569	45.509	24.681		97,5	10:13'13.481
1	7.602	22.041	45.117	36.014	22.257	2'13.031	193,9	10:15'26.512
2	7.203	18.415	38.941	32.807	20.034	1'57.400	233,7	10:17'23.912
3	7.305	19.538	38.370	34.706	20.300	2'00.219	202,2	10:19'24.131
4	7.307	17.247	39.053	34.904	20.486	1'58.997	222,1	10:21'23.128
5	7.106	17.571	40.544	31.671	19.126	1'56.018	264,5	10:23'19.146
6	7.060	17.501	37.341	31.366	4'43.198	6'16.466 P	258,8	10:29'35.612
7	20.731	19.320	39.945	33.048	19.411	2'12.455 P	170,4	10:31'48.067
8	**7.021**	16.346	36.603	37.258	2'35.975	4'13.203 P	267,8	10:36'01.270
9	18.289	19.082	37.318	31.734	**18.838**	2'05.261 P	181,8	10:38'06.531
10	7.065	17.025	**35.575**	**31.064**	19.083	**1'49.812**	264,5	10:39'56.343
11	7.088	**16.198**	36.095	33.221	5'25.607	6'58.209 P	**269,1**	10:46'54.552
12	4'20.083	25.036	47.137	37.478	21.457	6'31.191 P		10:53'25.743
13	7.365	18.444	39.339	32.285	20.010	1'57.443		10:55'23.186

111 Petri Corse Motorsport (1'51.688)

Giro	Seg. 1	Seg. 2	Seg. 3	Seg. 4	Seg. 5	T. Giro	km/h	Local Time
								10:18'36.176
1	24.869	27.906	49.711	41.495	2'06.126	4'30.107 P	110,1	10:23'06.283
2	17.850	20.426	43.720	37.049	4'11.920	6'10.965 P	151,1	10:29'17.248
3	18.658	20.065	42.475	34.130	20.577	2'15.905 P	171,7	10:31'33.153
4	**7.048**	17.280	38.971	35.817	6'30.356	8'09.472 P	**267,8**	10:39'42.625
5	17.039	20.411	41.256	35.149	9'35.782	11'29.637 P	187,8	10:51'12.262
6	17.100	19.236	38.939	34.077	19.606	2'08.958 P	187,5	10:53'21.220
7	7.270	**17.163**	**37.063**	**31.286**	**18.906**	**1'51.688**	220,3	10:55'12.908

116 Vincenzo Sospiri Racing Srl (1'45.667)

Giro	Seg. 1	Seg. 2	Seg. 3	Seg. 4	Seg. 5	T. Giro	km/h	Local Time
	0:10'22.287	24.000	45.585	36.576	21.360		141,4	10:12'29.808
1	7.382	18.487	40.592	34.211	19.895	2'00.567	221,7	10:14'30.375
2	7.161	16.555	39.942	33.143	19.255	1'56.056	260,0	10:16'26.431
3	7.092	16.110	35.705	30.952	19.562	1'49.421	265,1	10:18'15.852
4	7.087	15.518	34.863	30.492	18.843	1'46.803	267,1	10:20'02.655
5	**7.037**	15.852	34.919	30.791	18.620	1'47.219	266,5	10:21'49.874
6	7.079	15.398	**34.480**	**30.122**	**18.588**	**1'45.667**	266,5	10:23'35.541

123 Imperiale Racing (1'47.204)

Giro	Seg. 1	Seg. 2	Seg. 3	Seg. 4	Seg. 5	T. Giro	km/h	Local Time
								10:11'32.191
1	18.434	20.931	40.357	34.366	20.239	2'14.327 P	155,9	10:13'46.518
2	7.271	16.857	36.053	31.417	19.614	1'51.212	244,8	10:15'37.730
3	7.142	16.742	34.976	30.851	18.874	1'48.585	262,6	10:17'26.315
4	**7.076**	16.680	34.992	31.760	1'59.595	3'30.103 P	257,6	10:20'56.418
5	17.442	17.560	35.628	31.430	**18.820**	2'00.880 P	183,7	10:22'57.298
6	7.118	**15.779**	**34.873**	**30.613**	18.821	**1'47.204**	**263,2**	10:24'44.502
7	7.132	15.862	41.093	37.645	5'01.774	6'43.506 P	261,9	10:31'28.008
8	19.110	26.480	43.620	44.416	1'14.102	3'27.728 P	167,5	10:34'55.736
9	37.595	23.755	40.017	35.177	19.828	2'36.372 P	126,4	10:37'32.108
10	7.287	17.400	37.646	32.744	19.596	1'54.673	229,2	10:39'26.781
11	7.313	16.970	36.577	31.784	3'47.904	5'20.548 P	225,8	10:44'47.329
12	6'23.165	18.446	39.086	32.520	20.561	8'13.778 P	167,7	10:53'01.107
13	7.351	16.868	38.814	31.468	19.358	1'53.859	225,8	10:54'54.966
14	7.196	16.155	36.256	31.419	19.232	1'50.258	247,0	10:56'45.224

146 Imperiale Racing (1'47.148)

Giro	Seg. 1	Seg. 2	Seg. 3	Seg. 4	Seg. 5	T. Giro	km/h	Local Time
								10:10'58.421
1	19.197	21.269	42.888	38.116	20.595	2'22.065 P	137,6	10:13'20.486
2	8.349	18.114	39.241	34.235	2'53.583	4'33.522 P	201,5	10:17'54.008
3	17.226	19.027	37.301	32.922	19.720	2'06.196 P	183,4	10:20'00.204
4	7.209	16.348	36.093	32.142	18.620	1'50.412	251,6	10:21'50.616
5	**6.973**	15.837	35.512	30.478	**18.513**	1'47.313	265,8	10:23'37.929
6	6.983	**15.786**	36.180	31.453	4'07.056	5'37.458 P	**269,1**	10:29'15.387
7	18.890	18.786	37.149	31.431	18.915	2'05.171 P	170,4	10:31'20.558
8	7.054	15.862	**35.320**	**30.058**	18.854	**1'47.148**	267,1	10:33'07.706
9	7.143	16.250	40.847	36.258	3'47.423	5'27.921 P	244,8	10:38'35.627
10	22.460	21.346	41.101	42.608	11'10.366	13'17.881 P	145,2	10:51'53.508
11	22.001	27.955	43.484	33.353	20.361	2'27.154 P	173,1	10:54'20.662
12	7.218	16.716	37.042	31.359	19.163	1'51.498	235,7	10:56'12.160

169 Ebimotors srl (1'54.173)

Giro	Seg. 1	Seg. 2	Seg. 3	Seg. 4	Seg. 5	T. Giro	km/h	Local Time
								10:13'24.536
1	23.573	23.931	44.507	46.161	25.362	2'43.534 P	137,6	10:16'08.070
2	9.831	21.882	42.502	33.370	20.594	2'08.179	173,1	10:18'16.249
3	7.480	17.812	39.774	34.937	20.839	2'00.842	223,1	10:20'17.091
4	7.488	17.891	38.432	32.167	6'56.148	8'32.126 P	209,2	10:28'49.217
5	27.676	19.192	37.509	**31.587**	**19.760**	2'15.724 P	173,9	10:31'04.941
6	**7.279**	**17.147**	**37.156**	32.581	20.010	**1'54.173**	**245,3**	10:32'59.114
7	9.544	20.492	42.312	36.253	4'04.991	5'53.592 P	162,4	10:38'52.706
8	18.775	19.148	40.458	33.343	24.257	2'15.981 P	177,1	10:41'08.687

175 Di Leo Enrico (1'49.410)

Giro	Seg. 1	Seg. 2	Seg. 3	Seg. 4	Seg. 5	T. Giro	km/h	Local Time
								10:10'41.892
1	22.195	19.881	41.448	37.221	20.569	2'21.314 P	153,4	10:13'03.206
2	7.464	16.800	37.208	32.099	**19.086**	1'52.657	244,8	10:14'55.863
3	7.123	16.213	36.432	31.803	19.380	1'50.951	261,3	10:16'46.814
4	**7.059**	56.091	41.027	35.521	2'07.591	4'27.289 P	**270,5**	10:21'14.103
5	18.895	19.133	37.978	36.573	20.252	2'12.831 P	153,2	10:23'26.934
6	7.136	16.189	36.609	31.697	3'02.293	4'33.924 P	258,2	10:28'00.858
7	1'13.055	17.501	38.166	32.525	19.136	3'00.383 P	180,3	10:31'01.241
8	7.125	15.957	**35.990**	**31.228**	19.110	**1'49.410**	266,5	10:32'50.651
9	7.173	17.689	41.327	40.651	2'18.800	4'05.640 P	243,6	10:36'56.291
10	18.859	19.425	39.199	33.117	19.894	2'10.494 P	161,7	10:39'06.785
11	7.229	16.978	38.473	31.987	10'17.898	11'52.565 P	260,0	10:50'59.350
12	17.935	20.404	38.849	32.300	19.560	2'09.048 P	164,9	10:53'08.398
13	7.233	16.103	36.350	31.803	19.358	1'50.847	260,0	10:54'59.245
14	7.202	**15.921**	36.279	32.200	19.320	1'50.922	265,1	10:56'50.167

176 Pisani Eugenio (1'55.604)

Giro	Seg. 1	Seg. 2	Seg. 3	Seg. 4	Seg. 5	T. Giro	km/h	Local Time
								10:10'36.154
1	21.039	23.728	48.472	43.707	21.338	2'38.284 P	136,2	10:13'14.438
2	7.329	17.918	39.621	35.925	22.150	2'02.943	225,8	10:15'17.381
3	7.176	16.894	37.666	33.490	**20.378**	**1'55.604**	245,3	10:17'12.985

205 Neri Nicola (1'59.183)

Giro	Seg. 1	Seg. 2	Seg. 3	Seg. 4	Seg. 5	T. Giro	km/h	Local Time
								10:11'24.714
1	22.001	22.538	46.524	36.209	21.556	2'28.828 P	135,6	10:13'53.542
2	8.552	18.166	39.404	34.434	20.707	2'01.263	204,5	10:15'54.805
3	7.835	17.246	38.909	34.807	20.386	**1'59.183**	243,1	10:17'53.988
4	7.812	20.371	41.080	35.826	21.393	2'06.482	225,8	10:20'00.470
5	7.875	17.543	39.203	38.490	7'23.900	9'07.011 P	237,2	10:29'07.481
6	18.342	17.969	**38.679**	34.202	20.266	2'09.458 P	162,9	10:31'16.939
7	**7.799**	**16.713**	39.439	34.112	3'00.505	4'38.568 P	**244,2**	10:35'55.507
8	18.912	18.530	39.185	**33.766**	**20.233**	2'10.626 P	162,9	10:38'06.133
9	8.974	18.285	38.980	35.179	21.018	2'02.436	205,7	10:40'08.569
10	7.938	17.522	40.142	38.410	9'21.066	11'05.078 P	234,7	10:51'13.647
11	18.057	18.038	40.513	35.509	21.255	2'13.372 P	165,7	10:53'27.019
12	7.910	17.676	41.378	33.988	20.630	2'01.582	226,3	10:55'28.601

206 Nova Race (2'00.155)

Giro	Seg. 1	Seg. 2	Seg. 3	Seg. 4	Seg. 5	T. Giro	km/h	Local Time
								10:13'36.332
1	25.640	23.932	45.435	37.396	21.929	2'34.332 P	140,5	10:16'10.664
2	8.568	20.094	40.973	37.581	21.325	2'08.541	188,1	10:18'19.205

28/04/2017 **P = Box In/Out - C = Tempo Invalidato**

magigas extremecompetition.it · MAGNETI MARELLI · AUTO SPRINT · PIRELLI

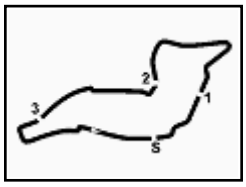

Enzo e Dino Ferrari 4.909 m

ACI Racing Weekend, 28-29-30 Aprile 2017

C.I. Gran Turismo - Analisi Tempi Prove Libere 1

3	8.353	19.160	39.187	35.899	21.423	2'04.022	224,0	10:20'23.227
4	8.396	17.588	39.016	34.945	20.926	2'00.871	225,4	10:22'24.098
5	8.398	17.381	38.545	34.824	5'26.790	7'05.938 P	222,6	10:29'30.036
6	21.406	19.521	39.465	35.968	20.925	2'17.285 P	153,0	10:31'47.321
7	**8.324**	17.388	38.100	37.187	2'24.241	4'05.240 P	**228,7**	10:35'52.561
8	19.217	19.595	39.290	**34.370**	**20.564**	2'13.036 P	159,3	10:38'05.597
9	8.421	17.816	**38.045**	34.741	21.132	**2'00.155**	223,1	10:40'05.752
10	8.395	**16.909**	38.231	36.589	9'29.346	11'09.470 P	225,8	10:51'15.222
11	18.560	18.992	40.188	35.323	20.885	2'13.948 P	160,5	10:53'29.170
12	8.393	17.229	39.938	35.964	20.613	2'02.137	221,7	10:55'31.307

207 Nova Race (1'55.725)

Giro	Seg. 1	Seg. 2	Seg. 3	Seg. 4	Seg. 5	T. Giro	km/h	Local Time
								10:13'39.902
1	22.870	21.223	41.657	34.363	21.323	2'21.436 P	145,8	10:16'01.338
2	8.445	17.166	37.751	34.574	20.436	1'58.372	223,5	10:17'59.710
3	**8.312**	17.336	37.467	34.592	21.424	1'59.131	**226,8**	10:19'58.841
4	8.374	17.732	38.122	33.297	20.391	1'57.916	224,9	10:21'56.757
5	8.313	16.639	**37.420**	**33.234**	**20.119**	**1'55.725**	225,8	10:23'52.482
6	8.313	**16.455**	39.714	34.717	4'00.607	5'39.806 P	225,4	10:29'32.288
7	20.037	18.589	37.886	1'08.353	20.277	2'45.142 P	155,0	10:32'17.430
8	8.352	16.624	37.632	37.671	2'50.859	4'31.138 P	224,4	10:36'48.568
9	16.958	20.588	39.772	34.150	20.303	2'11.771 P	160,3	10:39'00.339
10	8.412	18.302	38.605	34.481	10'45.639	12'25.439 P	224,0	10:51'25.778
11	17.202	18.859	40.711	33.614	20.506	2'10.892 P	162,2	10:53'36.670
12	8.348	16.805	38.247	33.507	20.865	1'57.772	225,8	10:55'34.442

252 Ebimotors srl (1'56.336)

Giro	Seg. 1	Seg. 2	Seg. 3	Seg. 4	Seg. 5	T. Giro	km/h	Local Time
								10:14'40.254
1	26.491	23.887	46.888	39.545	21.867	2'38.678 P	113,9	10:17'18.932
2	8.147	19.175	40.071	35.589	21.142	2'04.124	219,9	10:19'23.056
3	7.822	17.214	39.020	35.261	21.890	2'01.207	243,6	10:21'24.263
4	7.817	19.589	40.302	36.090	20.776	2'04.574	245,9	10:23'28.837
5	**7.735**	17.235	42.321	35.333	5'16.598	6'59.222 P	**246,4**	10:30'28.059
6	21.673	18.481	38.031	**32.857**	**20.156**	2'11.198 P	160,0	10:32'39.257
7	7.739	17.176	39.329	37.451	1'26.606	3'08.301 P	245,9	10:35'47.558
8	20.258	17.799	**37.964**	33.171	20.348	2'09.540 P	158,2	10:37'57.098
9	7.831	**16.845**	38.285	32.966	20.409	**1'56.336**	243,1	10:39'53.434

28/04/2017 **P = Box In/Out - C = Tempo Invalidato**

magigas extremecompetition.it
MAGNETI MARELLI
AUTO SPRINT
PIRELLI