
TCS
Free Practice 2
Results
Document 2

For information purposes. No official / regulatory value

Rnk	No.	Entrant	Nation	Driver	Nation	Sector 1	Sector 2	Sector 3	Best Lap	Gap	Interv.	Laps	Spd
1	35	Alessandra Brena	ITA	Brena Alessandra	ITA	34.726	24.310	27.252	1:26.288			15	177,0
2	12	Alberto Vescovi	ITA	Vescovi Alberto	ITA	34.875	24.389	27.191	1:26.455	0.167	0.167	19	175,8
3	3	Giovanni Altoè	ITA	Altoè Giovanni	ITA	34.906	24.264	27.353	1:26.523	0.235	0.068	14	175,8
4	48	Matteo Zucchi	ITA	Zucchi Matteo	ITA	34.923	24.500	27.123	1:26.546	0.258	0.023	16	176,4
5	28	Luca Zappia	ITA	Zappia Luca	ITA	35.126	24.198	27.412	1:26.736	0.448	0.190	17	174,1
6	7	Sandro Pelatti	ITA	Pelatti Sandro	ITA	35.172	24.381	27.215	1:26.768	0.480	0.032	15	173,9
7	5	Vladimir Cherevan	RUS	Cherevan Vladimir	RUS	35.230	24.446	27.227	1:26.903	0.615	0.135	19	174,4
8	69	Paolo Palanti	ITA	Palanti Paolo	ITA	34.986	24.706	27.239	1:26.931	0.643	0.028	18	177,0
9	31	Nicola Sciaguato	ITA	Sciaguato Nicola	ITA	35.398	24.533	27.960	1:27.891	1.603	0.960	19	174,4
10	4	Nicola Guida	ITA	Guida Nicola	ITA	35.916	24.944	27.943	1:28.803	2.515	0.912	16	174,4
11	6	Alessandra Torresani	ITA	Torresani Alessandra	ITA	35.950	25.113	28.043	1:29.106	2.818	0.303	17	175,0
12	711	Duell Race	ITA	Squarcialupi Massimo	ITA	37.591			1:32.119	5.831	3.013	17	159,2

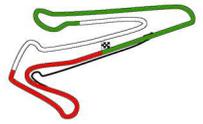
Start Time : 05/05 - 11:30:01
Best Lap : No.35 Brena Alessandra 1:26.288 112,72 Kph
Weather : Sunny Air : 15°C Track : Dry
No.7  **09:39**
 Lap 6

Aci Racing Weekend Adria (ITA) 05-07/05/2017

Page 1 / 1

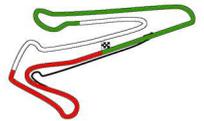
LSTiming

 Apex Timing 


TCS
Free Practice 2
Best Sectors Analysis

For information purposes. No official / regulatory value

S1			S2			S3			Ideal Lap Times						
Rnk	No.	Time	Rnk	No.	Time	Rnk	No.	Time	Rnk	No.	Driver	Nation	Ideal Lap	Best Lap	Diff.
1	35	34.722	1	48	23.983	1	48	27.035	1	48	Zucchi Matteo	ITA	1:25.941	1:26.546	0.605
2	69	34.792	2	35	24.145	2	3	27.176	2	35	Brena Alessandra	ITA	1:26.119	1:26.288	0.169
3	12	34.875	3	28	24.198	3	12	27.182	3	3	Altoè Giovanni	ITA	1:26.346	1:26.523	0.177
4	3	34.906	4	3	24.264	4	7	27.206	4	12	Vescovi Alberto	ITA	1:26.352	1:26.455	0.103
5	48	34.923	5	12	24.295	5	5	27.227	5	69	Palanti Paolo	ITA	1:26.466	1:26.931	0.465
6	28	35.126	6	31	24.329	6	69	27.239	6	28	Zappia Luca	ITA	1:26.683	1:26.736	0.053
7	7	35.170	7	5	24.333	7	35	27.252	7	5	Cherevan Vladimir	RUS	1:26.754	1:26.903	0.149
8	5	35.194	8	7	24.381	8	28	27.359	8	7	Pelatti Sandro	ITA	1:26.757	1:26.768	0.011
9	31	35.398	9	69	24.435	9	31	27.682	9	31	Sciaguato Nicola	ITA	1:27.409	1:27.891	0.482
10	4	35.591	10	4	24.944	10	6	27.931	10	4	Guida Nicola	ITA	1:28.478	1:28.803	0.325
11	6	35.729	11	6	24.947	11	4	27.943	11	6	Torresani Alessandra	ITA	1:28.607	1:29.106	0.499
12	711	37.417	12	711	26.536	12	711	28.962	12	711	Squarcialupi Massimo	ITA	1:32.915	1:32.119	



TCS Free Practice 2 Analysis

For information purposes. No official / regulatory value

Laps	Sector 1	Sector 2	Sector 3	Lap Time	Spd	Time of Day
No.3 Altoè Giovanni						
1		27.151	29.105		163,3	11:32:05.228
2	35.883	24.577	27.176	1:27.636	173,3	11:33:32.864
3	35.167	24.290	27.469	1:26.926	175,6	11:34:59.790
4	34.906	24.264	27.353	1:26.523	175,8	11:36:26.313
5	35.101	24.506	27.671	1:27.278	175,6	11:37:53.591
6 IN	35.051	24.795	31.360	1:31.206	175,8	11:39:24.797
7	4:23.118	27.369	29.502	5:19.989	128,8	11:44:44.786
8	35.699	25.634	27.905	1:29.238	170,6	11:46:14.024
9	36.422	25.581	27.794	1:29.797	170,8	11:47:43.821
10 IN	38.339	28.357	30.467	1:37.163	162,4	11:49:20.984
11	2:48.106	25.671	28.294	3:42.071	150,4	11:53:03.055
12	35.743	25.119	28.675	1:29.537	169,8	11:54:32.592
13 IN	36.316	26.207	30.044	1:32.567	171,1	11:56:05.159
14 IN	2:07.334	27.205	27.972	3:02.511	164,8	11:59:07.670

Laps	Sector 1	Sector 2	Sector 3	Lap Time	Spd	Time of Day
No.4 Guida Nicola						
1		33.412	33.115		108,4	11:32:12.034
2	37.966	25.536	28.548	1:32.050	153,1	11:33:44.084
3	35.779	25.771	28.027	1:29.577	167,1	11:35:13.661
4	35.591	25.049	28.455	1:29.095	173,3	11:36:42.756
5	38.554	26.454	28.410	1:33.418	151,2	11:38:16.174
6	35.916	24.944	27.943	1:28.803	170,0	11:39:44.977
7	35.775	25.298	28.159	1:29.232	173,3	11:41:14.209
8	36.111	25.318	28.314	1:29.743	169,8	11:42:43.952
9	36.096	25.724	29.876	1:31.696	168,2	11:44:15.648
10 IN	40.310	28.918	31.771	1:40.999	141,3	11:45:56.647
11	3:53.756	25.683	28.165	4:47.604	143,8	11:50:44.251
12	35.759	25.378	28.272	1:29.409	173,3	11:52:13.660
13 IN	35.955	26.487	31.571	1:34.013	174,1	11:53:47.673
14	3:07.901	25.105	28.667	4:01.673	153,1	11:57:49.346
15	35.903	26.642	27.977	1:30.522	174,4	11:59:19.868
16	36.082	25.092	29.159	1:30.333	173,9	12:00:50.201

Laps	Sector 1	Sector 2	Sector 3	Lap Time	Spd	Time of Day
No.5 Cherevan Vladimir						
1		28.708	32.395		117,3	11:32:17.132
2	37.243	25.834	29.049	1:32.126	146,3	11:33:49.258
3	35.905	25.202	27.982	1:29.089	171,7	11:35:18.347
4	35.375	24.738	27.707	1:27.820	172,7	11:36:46.167
5	35.837	24.832	27.245	1:27.914	166,6	11:38:14.081
6	35.566	24.749	27.300	1:27.615	170,6	11:39:41.696
7	35.477	24.722	27.450	1:27.649	173,6	11:41:09.345
8	35.772	24.967	27.227	1:27.966	173,0	11:42:37.311
9	35.230	24.446	27.227	1:26.903	174,4	11:44:04.214
10 IN	35.194	24.333	31.243	1:30.770	174,1	11:45:34.984
11	2:19.609	25.841	29.349	3:14.799	157,8	11:48:49.783
12	36.356	24.648	28.474	1:29.478	164,1	11:50:19.261
13	36.633	26.438	28.194	1:31.265	158,3	11:51:50.526
14	36.651	25.948	27.589	1:30.188	164,3	11:53:20.714
15	35.682	24.963	27.651	1:28.296	167,9	11:54:49.010
16	35.692	24.978	27.608	1:28.278	172,2	11:56:17.288
17	36.187	24.716	27.541	1:28.444	167,9	11:57:45.732
18	36.098	24.850	28.188	1:29.136	170,3	11:59:14.868

Laps	Sector 1	Sector 2	Sector 3	Lap Time	Spd	Time of Day
No.6 Torresani Alessandra						
19	36.452	24.956	27.653	1:29.061	168,2	12:00:43.929
1		29.759	32.579		104,3	11:32:15.429
2	44.043	28.255	30.064	1:42.362	109,6	11:33:57.791
3	36.517	25.650	28.761	1:30.928	169,5	11:35:28.719
4	36.079	25.465	28.312	1:29.856	174,1	11:36:58.575
5 IN	35.729	25.612	28.893	1:30.234	173,9	11:38:28.809
6	5:08.171	26.199	28.870	6:03.240	146,9	11:44:32.049
7	36.319	25.459	28.088	1:29.866	172,5	11:46:01.915
8	36.357	25.543	27.931	1:29.831	170,6	11:47:31.746
9	35.950	25.113	28.043	1:29.106	172,5	11:49:00.852
10	35.845	24.947	28.786	1:29.578	174,1	11:50:30.430
11	36.683	25.835	28.717	1:31.235	173,6	11:52:01.665
12	35.936	25.741	29.129	1:30.806	174,4	11:53:32.471
13	35.950	25.184	29.295	1:30.429	171,9	11:55:02.900
14	35.819	26.241	28.525	1:30.585	172,2	11:56:33.485
15	36.032	25.403	28.148	1:29.583	174,7	11:58:03.068
16	35.897	25.723	28.748	1:30.368	175,0	11:59:33.436
17	35.790	25.406	28.739	1:29.935	173,6	12:01:03.371

Laps	Sector 1	Sector 2	Sector 3	Lap Time	Spd	Time of Day
No.7 Pelatti Sandro						
1		27.671	31.665		115,0	11:32:02.259
2	35.439	24.775	27.632	1:27.846	173,6	11:33:30.105
3	35.545	24.425	27.206	1:27.176	171,4	11:34:57.281
4	35.172	24.381	27.215	1:26.768	173,3	11:36:24.049
5	35.772	24.490	27.256	1:27.518	168,7	11:37:51.567
6	35.428	24.756	27.417	1:27.601	172,7	11:39:19.168
7 IN	35.520	25.643	29.510	1:30.673	173,0	11:40:49.841
8	2:01.629	28.376	27.927	2:57.932	72,9	11:43:47.773
9	35.658	24.895	27.380	1:27.933	171,9	11:45:15.706
10	35.926	25.623	29.106	1:30.655	170,6	11:46:46.361
11 IN	38.551	32.563	34.505	1:45.619	172,5	11:48:31.980
12	3:54.078	35.926	28.932	4:58.936	117,3	11:53:30.916
13	35.170	25.918	28.443	1:29.531	173,9	11:55:00.447
14 IN	37.331	25.861	29.243	1:32.435	168,2	11:56:32.882
15	3:19.357	25.352	28.903	4:13.612	167,1	12:00:46.494

Laps	Sector 1	Sector 2	Sector 3	Lap Time	Spd	Time of Day
No.12 Vescovi Alberto						
1		32.764	33.760		117,2	11:32:07.945
2	36.182	25.298	27.953	1:29.433	172,5	11:33:37.378
3	35.282	24.651	27.338	1:27.271	174,7	11:35:04.649
4	34.979	24.648	27.291	1:26.918	173,9	11:36:31.567
5	34.875	24.389	27.191	1:26.455	175,6	11:37:58.022
6	35.056	24.295	27.450	1:26.801	174,7	11:39:24.823
7	35.133	24.620	27.318	1:27.071	173,9	11:40:51.894
8	35.212	24.524	27.504	1:27.240	174,4	11:42:19.134
9 IN	35.306	24.800	27.872	1:27.978	174,1	11:43:47.112
10	3:05.716	25.790	28.113	3:59.619	162,1	11:47:46.731
11	35.089	24.630	27.250	1:26.969	175,3	11:49:13.700
12	35.207	24.296	27.182	1:26.685	174,4	11:50:40.385
13	35.143	24.356	27.222	1:26.721	175,8	11:52:07.106
14	35.095	24.493	27.791	1:27.379	174,1	11:53:34.485
15	35.176	24.476	28.199	1:27.851	175,6	11:55:02.336

TCS
Free Practice 2
Analysis

For information purposes. No official / regulatory value

Laps	Sector 1	Sector 2	Sector 3	Lap Time	Spd	Time of Day
16	35.027	24.398	27.486	1:26.911	175,8	11:56:29.247
17	35.262	24.432	27.371	1:27.065	175,6	11:57:56.312
18	35.204	24.454	28.305	1:27.963	175,6	11:59:24.275
19	35.442	24.632	27.599	1:27.673	174,4	12:00:51.948

No.28 Zappia Luca

1		27.957	30.587		132,5	11:32:09.481
2	36.476	25.736	27.946	1:30.158	165,1	11:33:39.639
3	35.809	24.818	27.359	1:27.986	171,9	11:35:07.625
4	35.206	24.549	27.584	1:27.339	172,5	11:36:34.964
5	35.422	24.423	27.862	1:27.707	173,6	11:38:02.671
6 IN	35.840	25.331	32.692	1:33.863	169,8	11:39:36.534
7	3:31.294	24.945	27.485	4:23.724	148,3	11:44:00.258
8	35.126	24.198	27.412	1:26.736	174,1	11:45:26.994
9	35.338	24.354	27.429	1:27.121	173,6	11:46:54.115
10	35.695	24.656	27.460	1:27.811	173,3	11:48:21.926
11	36.117	24.953	30.059	1:31.129	173,9	11:49:53.055
12	35.633	24.622	28.108	1:28.363	173,0	11:51:21.418
13	36.640	26.370	28.556	1:31.566	170,3	11:52:52.984
14	35.965	24.669	27.825	1:28.459	171,9	11:54:21.443
15	37.648	25.444	29.950	1:33.042	155,1	11:55:54.485
16	36.001	24.711	27.896	1:28.608	171,9	11:57:23.093
17 IN	38.868	28.314	33.907	1:41.089	151,8	11:59:04.182

No.31 Sciaguato Nicola

1		29.116	32.628		140,9	11:32:16.367
2	36.502	25.217	28.795	1:30.514	159,7	11:33:46.881
3	35.555	25.031	28.097	1:28.683	172,2	11:35:15.564
4	35.398	24.533	27.960	1:27.891	168,7	11:36:43.455
5	36.002	24.329	27.682	1:28.013	169,2	11:38:11.468
6	35.525	24.466	28.074	1:28.065	171,9	11:39:39.533
7	39.485	24.753	27.911	1:32.149	171,1	11:41:11.682
8	35.691	24.596	28.208	1:28.495	174,4	11:42:40.177
9	35.580	24.862	28.204	1:28.646	171,9	11:44:08.823
10	36.842	33.022	29.147	1:39.011	172,2	11:45:47.834
11 IN	35.940	24.680	27.700	1:28.320	164,8	11:47:16.154
12	2:06.363	26.675	28.743	3:01.781	144,7	11:50:17.935
13	37.334	25.999	28.787	1:32.120	142,6	11:51:50.055
14	38.227	25.916	28.911	1:33.054	154,7	11:53:23.109
15	36.743	25.076	28.643	1:30.462	166,4	11:54:53.571
16	36.510	25.152	28.518	1:30.180	171,4	11:56:23.751
17	36.363	24.865	28.510	1:29.738	167,1	11:57:53.489
18	36.215	25.355	29.617	1:31.187	173,3	11:59:24.676
19	38.109	25.492	28.563	1:32.164	173,9	12:00:56.840

No.35 Brena Alessandra

1		26.637	28.896		135,0	11:32:39.926
2	35.652	25.360	27.959	1:28.971	175,3	11:34:08.897
3	35.518	24.992	28.285	1:28.795	176,4	11:35:37.692
4	34.722	25.126	27.852	1:27.700	177,0	11:37:05.392
5	34.726	24.310	27.252	1:26.288	175,3	11:38:31.680
6	35.019	24.628	27.464	1:27.111	173,6	11:39:58.791
7	35.088	24.671	27.593	1:27.352	173,6	11:41:26.143
8 IN	35.539	26.190	33.287	1:35.016	171,9	11:43:01.159

Laps	Sector 1	Sector 2	Sector 3	Lap Time	Spd	Time of Day
9	4:01.060	28.685	31.125	5:00.870	172,2	11:48:02.029
10	35.024	24.510	27.400	1:26.934	175,0	11:49:28.963
11	34.995	24.145	27.555	1:26.695	176,7	11:50:55.658
12	34.809	24.353	27.435	1:26.597	175,0	11:52:22.255
13	35.123	24.296	27.704	1:27.123	174,7	11:53:49.378
14	34.934	24.497	28.834	1:28.265	175,0	11:55:17.643
15 IN	38.007	27.341	31.047	1:36.395	163,8	11:56:54.038

No.48 Zucchi Matteo

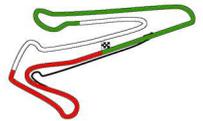
1		26.423	27.819		158,1	11:33:05.019
2	35.154	24.451	27.205	1:26.810	176,1	11:34:31.829
3	35.110	24.446	27.035	1:26.591	175,0	11:35:58.420
4	34.923	24.500	27.123	1:26.546	176,4	11:37:24.966
5	35.579	24.103	27.574	1:27.256	173,9	11:38:52.222
6	35.502	23.983	27.604	1:27.089	176,1	11:40:19.311
7 IN	35.751	24.353	28.897	1:29.001	171,9	11:41:48.312
8	4:05.186	25.662	28.250	4:59.098	134,3	11:46:47.410
9	35.330	24.476	27.397	1:27.203	174,1	11:48:14.613
10	35.012	24.331	27.628	1:26.971	175,3	11:49:41.584
11	35.038	24.495	27.675	1:27.208	176,1	11:51:08.792
12	35.514	24.462	27.572	1:27.548	175,6	11:52:36.340
13	35.389	24.268	27.675	1:27.332	175,0	11:54:03.672
14	35.283	24.471	28.159	1:27.913	175,0	11:55:31.585
15	35.452	24.461	27.939	1:27.852	174,1	11:56:59.437
16 IN	35.807	25.464	29.834	1:31.105	174,1	11:58:30.542

No.69 Palanti Paolo

1		27.452	29.526		133,9	11:32:31.340
2	37.486	28.026	30.562	1:36.074	151,0	11:34:07.414
3	36.036	25.204	27.914	1:29.154	175,0	11:35:36.568
4	35.462	25.243	29.749	1:30.454	175,3	11:37:07.022
5	36.005	24.783	27.655	1:28.443	175,8	11:38:35.465
6	35.030	24.737	27.371	1:27.138	177,0	11:40:02.603
7	34.792	24.835	27.333	1:26.960	175,8	11:41:29.563
8	35.522	24.916	27.924	1:28.362	175,8	11:42:57.925
9 IN	39.019	30.530	32.369	1:41.918	138,9	11:44:39.843
10	2:39.962	25.536	30.551	3:36.049	157,8	11:48:15.892
11	35.313	24.740	27.684	1:27.737	174,1	11:49:43.629
12	34.986	24.706	27.239	1:26.931	175,8	11:51:10.560
13	35.691	25.604	28.995	1:30.290	176,4	11:52:40.850
14	35.084	24.435	27.708	1:27.227	175,6	11:54:08.077
15	39.349	26.235	28.699	1:34.283	149,7	11:55:42.360
16	36.203	27.520	29.124	1:32.847	175,6	11:57:15.207
17	34.801	1:20.175	28.979	2:23.955	176,7	11:59:39.162
18 IN	35.541	26.977	31.998	1:34.516	175,3	12:01:13.678

No.711 Squarcialupi Massimo

1		29.528	32.148		116,5	11:32:28.821
2	39.522	27.894	31.081	1:38.497	139,8	11:34:07.318
3	38.635	26.871	29.631	1:35.137	152,5	11:35:42.455
4	38.392	26.536	29.483	1:34.411	151,2	11:37:16.866
5	38.210			1:33.944	154,2	11:38:50.810
6	38.376	26.753	28.962	1:34.091	142,1	11:40:24.901
7	37.954			1:32.917	145,3	11:41:57.818


TCS
**Free Practice 2
 Analysis**

For information purposes. No official / regulatory value

Laps	Sector 1	Sector 2	Sector 3	Lap Time	Spd	Time of Day
8 IN	38.549	26.883	32.842	1:38.274	138,6	11:43:36.092
9	3:18.128			4:13.915	154,0	11:47:50.007
10	37.795			1:32.761	154,5	11:49:22.768
11	37.417			1:32.487	154,2	11:50:55.255
12	37.676			1:32.413	158,3	11:52:27.668
13	37.591			1:32.119	159,2	11:53:59.787
14	37.498			1:32.944	158,8	11:55:32.731
15	49.984			1:45.214	159,0	11:57:17.945
16	37.917			1:32.700	155,8	11:58:50.645
17	37.846			1:32.367	154,9	12:00:23.012